

Application Note V13

200W AC-DC Power Supply with PFC CFM202S Series APPLICATION NOTE



Approved By:

Department	Approved By	Checked By	Written By
Research and Development Department	Ovid	Calvin	Kaimi
Design Quality Department	Benny	JoJo	



Application Note V13

<u>Content</u>

1. INTRODUCTION	3
2. ELECTRICAL BLOCK DIAGRAM	3
3. MAIN FEATURES AND FUNCTIONS	4
3.1 Operating Temperature Range	4
3.2 Output Protection (Over Current Protection)	4
4. APPLICATIONS	4
4.1 Test Set-Up	4
4.2 Output Ripple and Noise Measurement	4
4.3 Installation Instruction	5
4.4 EMI Test	6
4.5 Mating Connectors	6
5. PACKING INFORMATION	7

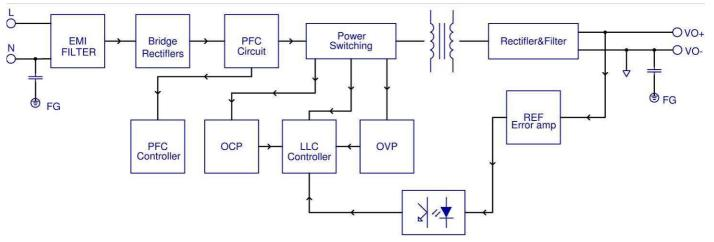


CFM202S Series Application Note V13

1. Introduction

This application note describes the features and functions of Cincon's CFM202S series of open frame, switching AC-DC power module. These are highly efficient, reliable, compact, high power density, single output AC/DC power modules. The module is fully protected against short circuit and over-voltage conditions. Cincon's world class automated manufacturing methods, together with an extensive testing and qualification program, ensure that the CFM202S series power module is extremely reliable.

2. Electrical Block Diagram







Application Note V13

3. Main Features and Functions

3.1 Operating Temperature Range

The highly efficient design of Cincon's CFM202S series power modules has resulted in their ability to operate within ambient temperature environments from -30°C to 80°C. Due consideration must be given to the de-rating curves when ascertaining the maximum power that can be drawn from the module. The maximum power which can be drawn is influenced by a number of factors, such as

- Input voltage range
- Permissible Output load (per derating curve)
- Effective heat sinks

3.2 Output Protection (Over Current Protection)

The power modules provide full continuous short-circuit protection. The unit will auto recover once the short circuit is removed. To provide protection in a fault condition, the unit is equipped with internal over-current protection. The unit will operate normally once the fault condition is removed. The power module will go to hiccup mode if the output current is set from 120% to 180% of rated current.

4. Applications

4.1 Test Set-Up

The basic test set-up to measure parameters such as efficiency and load regulation is shown in Figure 1. When testing the Cincon's CFM202S series under any transient conditions, please ensure that the transient response of the source is sufficient to power the equipment under test. We can calculate the

- Efficiency
- Load regulation and line regulation.

The value of efficiency is defined as:

$$\eta = \frac{Vo \times Io}{Pin} \times 100\%$$

Where:

Vo is output voltage lo is output current Pin is input power The value of load regulation is defined as:

Load reg. =
$$\frac{V_{FL} - V_{NL}}{V_{NL}} \times 100\%$$

Where:

.

 V_{FL} is the output voltage at full load V_{NL} is the output voltage at 10% load The value of line regulation is defined as:

Line reg. =
$$\frac{V_{HL} - V_{LL}}{V_{LL}} \times 100\%$$

Where:

 V_{HL} is the output voltage of maximum input voltage at full load.

 $V_{\mbox{\tiny LL}}$ is the output voltage of minimum input voltage at full load.

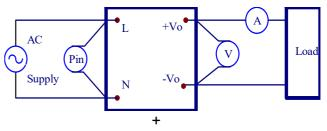


Figure 1. CFM202S Series Test Setup

4.2 Output Ripple and Noise Measurement

The test set-up for noise and ripple measurements is shown in Figure 2. Measured method:

Add a C2=0.1uF ceramic capacitor and a C1=10uF electrolytic capacitor to output at 20 MHz Band Width.

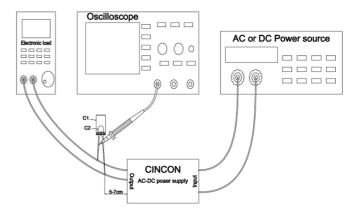


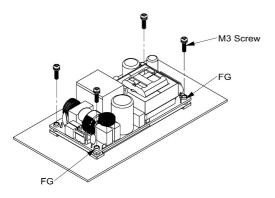
Figure 2. Output Voltage Ripple and Noise Measurement Set-Up



Application Note V13

4.3 Installation Instruction

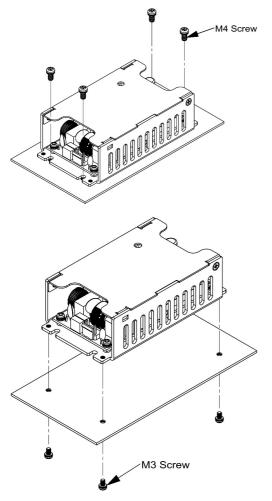
The CFM202S series provide the baseplate cooling for customer to increasing heat dissipation. Please refer to the following figure for installation.



CFM202SXXXB installation diagram

Note:

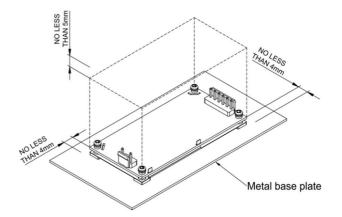
M3 screw head and washer diameter shall not exceed 5.5mm. M3 torque is 4 kgf-cm max.



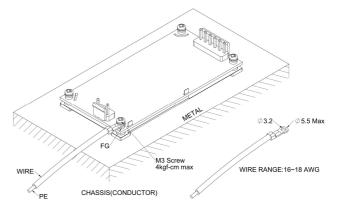
Note:

M3&M4 screw head and washer diameter shall not exceed 5.5mm. M3 torque is 3.5 kgf-cm max and M4 torque is 12 kgf-cm max.

Please allow 4mm side clearance from the components and all side of the PCB. Allow 5mm clearance above the highest parts on the PCB. Be especially careful to allow 5mm between the solder side of the PCB and the mounting surface. If the clearances are not sufficient the specifications for isolation and withstand will not be valid.



FG should be connected to the earth (ground) terminal of the apparatus. If not the conducted noise and output noise will increase.



The torque of M3 screw nut is 4kgf-cm max.

CFM202SXXXC installation diagram



Application Note V13

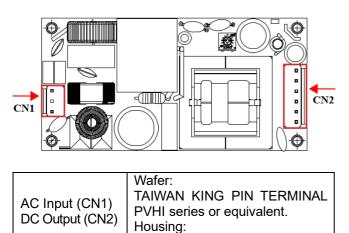
4.4 EMI Test

The CFM202S series Conductive EMI meets EN55032 FCC Part 15 Class B when test condition is Class I & Class II.

Radiation meet EN55032, FCC Part 15 Class B when test condition is Class I.

Radiation meet EN55032, FCC Part 15 Class A when test condition is Class II.

4.5 Mating Connectors



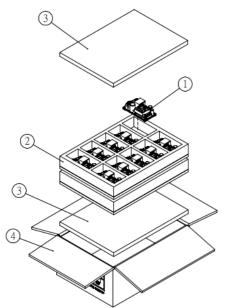
JST VHR series or equivalent.



Application Note V13

5. Packing Information

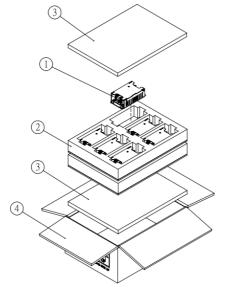
The packing information for CFM202SXXX-B series is showing as follows:



ITEM	PART NO.	NAME OUTSIDE DIM(mm)		PCS
1	-	CFM202SXXX-B Product	101.6x50.8x33.3	20
2	G64301170	Antistatic Foam	340x245x50	2
3	G64308319	Antistatic Foam	340x245x15	2
4	G64112339	No.59 Cardboard Box	360.6x257.6x148.5	1

Each Box Packaging 20 PCS Products Gross weight Ref. 6 Kg

The packing information for CFM202SXXXC series is showing as follows:



ITEM	PART NO.	NAME	OUTSIDE DIM(mm)	PCS
1	-	CFM202SXXXC Product	116.8x64x34.5	12
2	G64301171	Antistatic Foam	340x245x50	2
3	G64308319	Antistatic Foam	340x245x15	2
4	G64112339	No.59 Cardboard Box	360.6x257.6x148.5	1

Each Box Packaging 12 PCS Products Gross weight Ref. 5 Kg

Headquarters:

14F, No.306, Sec.4, Hsin Yi Rd. Taipei, Taiwan Tel: 886-2-27086210 Fax: 886-2-27029852 E-mail: <u>sales@cincon.com.tw</u> Web Site: <u>https://www.cincon.com</u>

CINCON ELECTRONICS CO., LTD. Factory:

No. 8-1, Fu Kung Rd. Fu Hsing Industrial Park Fu Hsing Hsiang, Chang Hua Hsien, Taiwan Tel: 886-4-7690261 Fax: 886-4-7698031

Cincon North America:

1655 Mesa Verde Ave. Ste 180 Ventura, CA 93003 Tel: 805-639-3350 Fax: 805-639-4101 E-mail: <u>info@cincon.com</u>